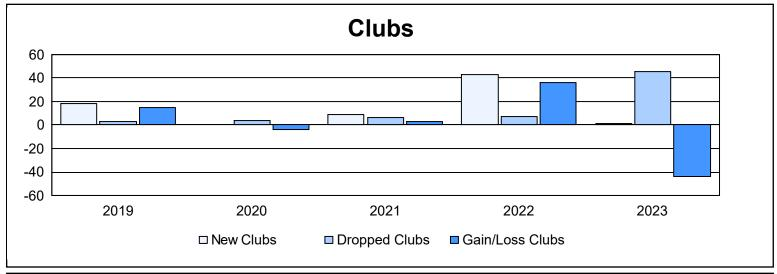
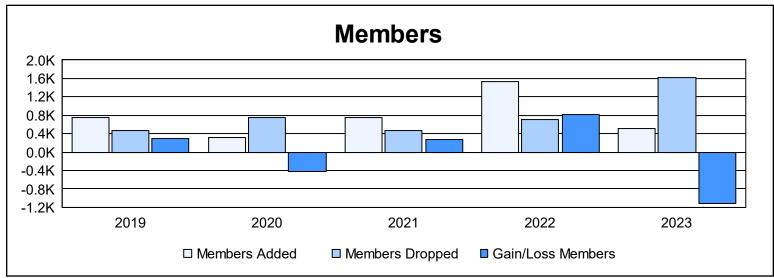
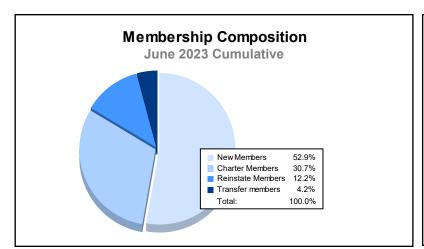
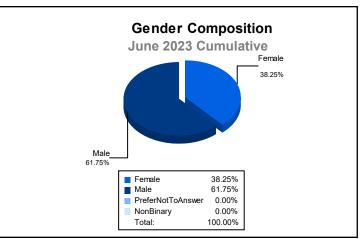
District 320 B As of June 2023 Cumulative

Year	New Clubs	Dropped Clubs	Gain/ Loss Clubs	New Members	Charter Members	Reinstate Members	Transfer Members	Total Member Added	Total Members Dropped	Gain/ Loss Members
2018-2019	18	3	15	260	422	67	9	758	465	293
2019-2020	0	4	-4	150	75	51	46	322	741	-419
2020-2021	9	6	3	445	229	55	23	752	469	283
2021-2022	43	7	36	418	1,054	34	21	1,527	717	810
2022-2023	1	45	-44	265	154	61	21	501	1,616	-1,115
Average	14	13	1	308	387	54	24	772	802	-30









MBR0065 Page 2 of 2 9/8/2023 4:14:06PM